

Preliminary

OVERVIEW

LDI-1530-DFB-10G-15S is the MQW laser diode coupled to an optical fiber and packaged into a hermetic case

MAIN FEATURES

Wavelength: 1530 nmCavity type: DFBLinewidth: 1 MHz

Data rate up to 10 Gbps

- Optical power: up to 15 mW in CW mode in SM fiber G.657.A1
- Package types: coaxial, coaxial with bracket
- Built-in monitor photodiode

APPLICATIONS

1.0: 1000+/-100 mm Other length on request

- Optical fiber communication systems with data rate up to 10 Gbps
- Laser systems

ORDERING INFORMATION

LDI-1530-DFB-10G-15S-X-12-X-X-X

Case type —	
U: compact coaxial (pulse mode on B: compact coaxial with double-side Other type on request	
SM3: SM, G.657.B3, Corning Clear	28 Ultra, furcation tubing Ø0.9 mm or BSM1 Ø0.25mm Curve ZBL, furcation tubing Ø0.9 mm or BSM3 Ø0.25mm A type, furcation tubing Ø0.9 mm (25% less optical power)
Connector type FA: FC/APC (SM1,SM3, SMP13) SA: SC/APC (SM1) N: no connector Other type: on request	FU: FC/UPC (SM1, SM3, MM5, MM6) SU: SC/UPC (SM1)
Test measurements CW: CW mode (electro-optical para	ameters at T=25+/-5 C and spectrum)
Fiber length ————	
0.5 : 500+/-50 mm	

Version 24.1



ABSOLUTE MAXIMUM RATINGS

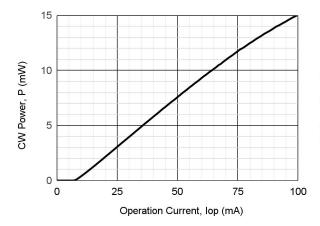
Parameter		Value	Unit	Conditions	
Laser diode forward current	I _{FL}	105	mA	CW, T = 25°C	
Laser diode reverse voltage	V _{RL}	2	V		
Photodiode reverse voltage	V _{RP}	15	V		
Photodiode forward current	I _{Fp}	5	mA		
Operating temperature	T _{OP}	-40 - +85	°C	Package U, B	
Storage temperature	T _{stg}	-40 - +85	°C		
Soldering temperature	T _{sold}	260	°C	Max. 5 seconds	

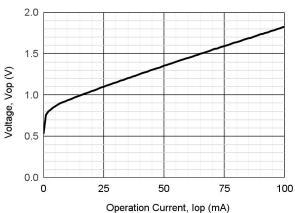
ELECTRICAL-OPTICAL CHARACTERISTICS (T = 25 °C)

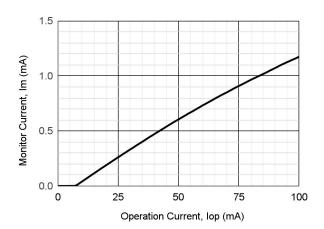
Parameter		MIN	TYP	MAX	Unit	Conditions
Optical power (CW)	P _{cw}	15			mW	CW, I _{op} = 100 mA, SM1
Wavelength	λ	1529		1532	nm	CW, I _{op} = 100 mA, SM1
Spectral width	Δλ		0.1		nm	CW, I _{op} = 100 mA, -20 dB, OSA
Spectral width	Δλ		1		MHz	CW, I _{op} = 100 mA, delayed self- heterodyne method
Wavelength-temperature coeff.	dλ/dT				nm/°C	
Side-mode suppression ratio	SMSR	40	55		dB	CW, I _{op} = 100 mA
Threshold current	I _{th}		8	15	mA	CW
Slope efficiency	S _e	0.13	0.18		W/A	CW, SM1
Operating voltage	V _{op}		1.8	2.2	V	CW, I _{op} = 100 mA
Tracking error	E _r				dB	CW, P = 3 mW; T = -40 ÷ +85 °C
Monitoring output current (PD)	I _m	0.1	1.0	3.0	mA	CW, I _{op} = 100 mA, V _{rd} = 5V
Dark current (PD)	l _d			100	nA	V _{rd} = 5 V
Polarization extinction ratio	PER	20			dB	CW, SMP13

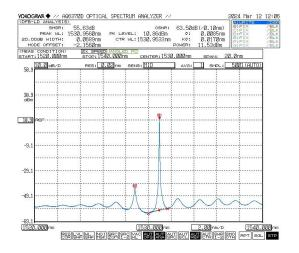
Tracking error $E_r = \max |10 \text{ Ig } [P(T)/P(25^{\circ}C)]]|$, $I_m = \text{const}$, $T = T_{\min} \div T_{\max}$
















PACKAGE U

BACK VIEW

#12 ø2.0






PINOUT

Download more information

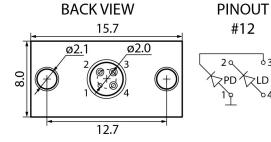








PACKAGE B



Download more information







93

LASER DIODE



LDI-1530-DFB-10G-15S

Characteristics, data, materials and structures specified in this datasheet are subject to change without notice. Please refer to the latest specification before use of the products.

Safety and handling cautions

- 1. Avoid smashing and burning of the module. Avoid storing and using the module in conditions where water, organic solvents or aggressive acids or bases may contact the module or where there is a possibility of exposure to corrosive gases, explosive gases, dust, salinity or other harsh conditions. The module should be disposed as special industrial waste.
- 2. Exceeding absolute maximum ratings even for a short time can cause permanent damage of the module.
- 3. The module is sensitive to and can be broken by ESD (static electricity).

Conflict Minerals Policy Statement

LasersCom LLC achieves business objectives and customer needs with social responsibility. We do not support or contribute to the violence and human rights violations associated with the mining of conflict minerals coming from Conflict Regions according to US "Dodd-Frank Act". When possible, our suppliers' conflict mineral statements are reviewed. We do not directly purchase Conflict Minerals from any source and do not knowingly procure any parts and products containing Conflict Minerals from Conflict Regions.

RoHS Compliance Statement

Restriction of Hazardous Substances (RoHS) directive (Directive 2011/65/EC amended with Directive (EU) 2015/863) is the directive aimed at reducing the harmful environmental impact of waste electrical equipment by restricting the use of known dangerous substances. Based on information received from our supply sources, LasersCom LLC hereby states that the banned substances listed in the RoHS directive are not found in the parts and materials used above the threshold level listed other than exceptions approved by the European Commission.

REACH Compliance Statement

Registration, Evaluation, Authorisation and Restriction of Chemicals (REACH) is a European Union regulation 1907/2006/EC that addresses the production and use of chemical substances, and their potential impacts on human health and the environment. Based on information received from our supply sources, LasersCom LLC hereby states compliance of the parts and materials used in manufacturing to REACH regulation. LasersCom LLC does not manufacture or import any substances or preparations as defined under REACH.