

## **OVERVIEW**

LDI-1530-FP-1.25G-15/50 is the MQW laser diode coupled to an optical fiber and packaged into a hermetic case

### MAIN FEATURES

- Wavelength: 1530 nm in CW mode, 1550 nm in pulse mode
- Cavity type: Fabry-Perot
- Optical power: up to 15 mW in CW mode, up to 50 mW in pulse mode in SM fiber G.657.A1
- Package types: coaxial, coaxial with bracket
- Built-in monitor photodiode

## **APPLICATIONS**

- Optical fiber communication systems with data rate up to 1.25 Gbps
- Laser systems

## ORDERING INFORMATION

## LDI-1530-FP-1.25G-15/50-<u>X</u>-2-<u>X</u>-<u>X</u>-<u>X</u>-X

#### Case type

**U**: compact coaxial (pulse mode only)

B: compact coaxial with double-sided bracket

Other type on request

## Fiber type

**SMT**: SM, Corning Titania-Clad, furcation tubing Ø0.9 mm, ultrasmall bending radius 2.5 mm

SM1: SM, G.657.A1, Corning SMF-28 Ultra, furcation tubing Ø0.9 mm or BSM1 Ø0.25mm

SM3: SM, G.657.B3, Corning ClearCurve ZBL, furcation tubing Ø0.9 mm or BSM3 Ø0.25mm

**MM5**: MM, 50/125, OM2, furcation tubing  $\emptyset$ 0.9 mm

**MM6**: MM, 62.5/125, OM1, furcation tubing  $\emptyset$ 0.9 mm

Other type on request

### Connector type

FA: FC/APC (SM1,SM3, SMT) FU: FC/UPC (SM1, SM3, SMT, MM5, MM6)

SA: SC/APC (SM1) SU: SC/UPC (SM1)

**N**: no connector Other type: on request

### Test measurements

CW: CW mode (electro-optical parameters at T=25+/-5 C and spectrum)

**P**: pulse mode (10  $\mu$ s; duty cycle = 1%)

CWP: both CW and pulse modes

#### Fiber length -

**0.5**: 500+/-50 mm **1.0**: 1000+/-100 mm Other length on request



## **ABSOLUTE MAXIMUM RATINGS**

| Parameter                   |                   | Value     | Unit | Conditions      |
|-----------------------------|-------------------|-----------|------|-----------------|
| Laser diode forward current | I <sub>FL</sub>   | 120       | mA   | CW              |
|                             |                   | 450       | mA   | Pulse           |
| Laser diode reverse voltage | V <sub>RL</sub>   | 2         | V    |                 |
| Photodiode reverse voltage  | V <sub>RP</sub>   | 20        | V    |                 |
| Photodiode forward current  | I <sub>Fp</sub>   | 2         | mA   |                 |
| Operating temperature       | T <sub>OP</sub>   | -40 - +85 | °C   | Package U, B    |
| Storage temperature         | T <sub>stg</sub>  | -50 - +85 | °C   |                 |
| Soldering temperature       | T <sub>sold</sub> | 260       | °C   | Max. 10 seconds |

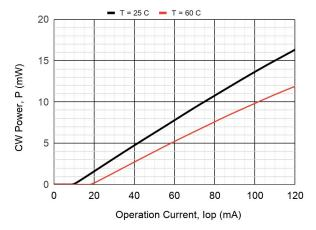
## **ELECTRICAL-OPTICAL CHARACTERISTICS (T = 25 °C)**

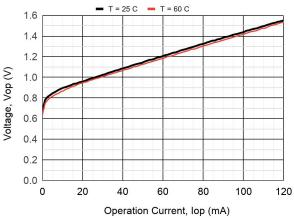
| Parameter                      |                 | MIN  | TYP  | MAX  | Unit  | Conditions   |
|--------------------------------|-----------------|------|------|------|-------|--|
| Optical power (CW)             | P <sub>cw</sub> | 15   |      |      | mW    | CW, I <sub>op</sub> = 120 mA, SM1                  |
| Optical power (pulse)          | P <sub>P</sub>  | 45   | 50   |      | mW    | Pulse, I <sub>op</sub> = 450 mA                    |
| Wavelength                     | λ               | 1510 | 1530 | 1560 | nm    | CW, I <sub>op</sub> = 120 mA                       |
|                                |                 |      | 1550 |      |       | Pulse, I <sub>op</sub> = 450 mA                    |
| Spectral width                 | Δλ              |      | 7    | 12   | nm    | CW, I <sub>op</sub> = 120 mA, FWHM                 |
| Spectral width                 | Δλ              |      | 15   | 20   | nm    | Pulse, I <sub>op</sub> = 450 mA, FWHM              |
| Wavelength-temperature coeff.  | dλ/dT           |      | 0.52 |      | nm/°C |  |
| Threshold current              | I <sub>th</sub> |      | 10   | 20   | mA    | cw   |
| Slope efficiency               | S <sub>e</sub>  | 0.12 | 0.15 |      | W/A   | CW, SM1  |
| Operating voltage              | V <sub>op</sub> |      | 1.5  | 1.8  | V     | CW, I <sub>op</sub> = 120 mA                       |
| Tracking error                 | E <sub>r</sub>  |      | 0.4  | 0.6  | dB    | CW, P = 3 mW; T = -40 ÷ +80 °C                     |
| Rise and fall times            | $t_{r,t_{f}}$   |      | 300  | 700  | ps    | 10%-90%, package U, B                              |
| Monitoring output current (PD) | I <sub>m</sub>  | 1.0  | 3.4  | 5.0  | mA    | CW, I <sub>op</sub> = 120 mA, V <sub>rd</sub> = 5V |
| Capacitance (PD)               | C <sub>t</sub>  |      | 10   | 20   | pF    | V <sub>rd</sub> = 5V, f = 1 MHz                    |
| Dark current (PD)              | I <sub>d</sub>  |      |      | 100  | nA    | V <sub>rd</sub> = 5V                               |

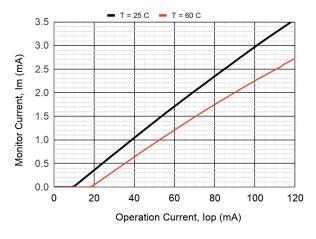
Pulse mode: pulse duration 10  $\mu$ s; duty cycle = 1%

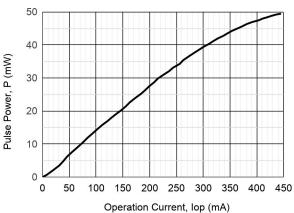
Tracking error E<sub>r</sub> = max |10 lg [P(T)/P(25°C)]]|, I<sub>m</sub> = const, T = T<sub>min</sub>  $\div$  T<sub>max</sub>

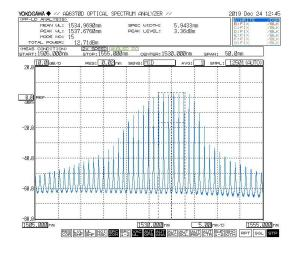


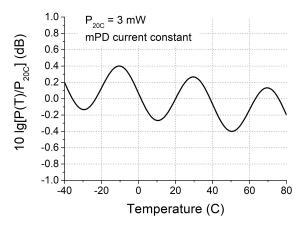

















## **PACKAGE U**

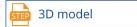
**BACK VIEW** 

PINOUT #2




Download more information

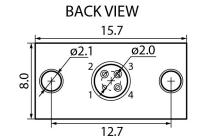


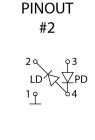




## PACKAGE B







Download more information







## LASER DIODE



## LDI-1530-FP-1.25G-15/50

Characteristics, data, materials and structures specified in this datasheet are subject to change without notice. Please refer to the latest specification before use of the products.

## Safety and handling cautions

- 1. Avoid smashing and burning of the module. Avoid storing and using the module in conditions where water, organic solvents or aggressive acids or bases may contact the module or where there is a possibility of exposure to corrosive gases, explosive gases, dust, salinity or other harsh conditions. The module should be disposed as special industrial waste.
- 2. Exceeding absolute maximum ratings even for a short time can cause permanent damage of the module.
- 3. The module is sensitive to and can be broken by ESD (static electricity).

### **Conflict Minerals Policy Statement**

LasersCom LLC achieves business objectives and customer needs with social responsibility. We do not support or contribute to the violence and human rights violations associated with the mining of conflict minerals coming from Conflict Regions according to US "Dodd-Frank Act". When possible, our suppliers' conflict mineral statements are reviewed. We do not directly purchase Conflict Minerals from any source and do not knowingly procure any parts and products containing Conflict Minerals from Conflict Regions.

### **RoHS Compliance Statement**

Restriction of Hazardous Substances (RoHS) directive (Directive 2011/65/EC amended with Directive (EU) 2015/863) is the directive aimed at reducing the harmful environmental impact of waste electrical equipment by restricting the use of known dangerous substances. Based on information received from our supply sources, LasersCom LLC hereby states that the banned substances listed in the RoHS directive are not found in the parts and materials used above the threshold level listed other than exceptions approved by the European Commission.

## **REACH Compliance Statement**

Registration, Evaluation, Authorisation and Restriction of Chemicals (REACH) is a European Union regulation 1907/2006/EC that addresses the production and use of chemical substances, and their potential impacts on human health and the environment. Based on information received from our supply sources, LasersCom LLC hereby states compliance of the parts and materials used in manufacturing to REACH regulation. LasersCom LLC does not manufacture or import any substances or preparations as defined under REACH.