

LDS-1078-FP-20

Preliminary

OVERVIEW

LDS-1078-FP-20 is the laser diode coupled to an optical fiber and packaged into a hermetic case

MAIN FEATURES

- Wavelength: 1078 nmCavity type: Fabry-Perot
- Optical power: up to 20 mW in CW mode in single-mode fiber Corning Hi-1060
- Package types: coaxial, coaxial with bracket
- Built-in monitor photodiode

APPLICATIONS

0.5: 500+/-50 mm **1.0**: 1000+/-100 mm Other length on request

Laser systems

ORDERING INFORMATION

LDS-1078-FP-20-<u>X</u>-28-<u>X</u>-<u>X</u>-<u>X</u>-<u>X</u>

Case type
U9: compact coaxial
B9: compact coaxial with double-sided bracket
Fiber type —
SM06: SM, Corning HI 1060, furcation tubing Ø0.9 mm
SMP06: PM, Fujikura SM98, PANDA type, furcation tubing Ø0.9 mm
SM1: G.657.A1, Corning SMF-28 Ultra, furcation tubing Ø0.9 mm
SM3: G.657.B3, Corning ClearCurve ZBL, furcation tubing Ø0.9 mm
MM5 : MM, <u>50/125, OM2</u> , furcation tubing Ø0.9 mm
MM6 : MM, <u>62.5/125, OM1</u> , furcation tubing Ø0.9 mm
Other type on request
Connector type ————————————————————————————————————
FU : FC/UPC (SM06, SMP06, SM1, SM3, MM5, MM6)
FA : FC/APC (SM06, SMP06, SM1, SM3)
N: no connector
Other type: on request
Test measurements ————————————————————————————————————
CW : CW mode (electro-optical parameters at T=25+/-5 C and spectrum)
Fiber length

Version 23.2

LASER DIODE



LDS-1078-FP-20

ABSOLUTE MAXIMUM RATINGS

Parameter	Value	Unit	Conditions	
Laser diode forward current*	Imax	160	mA	CW, T = 25°C
Laser diode reverse voltage	V_{RL}	2	V	
Photodiode reverse voltage	V_{RP}	30	V	
Operating temperature**	T _{OP}	-20 - +60	°C	Package B9
Storage temperature	T _{stq}	-40 - +85	°C	
Soldering temperature	T _{sold}	260	°C	Max. 5 seconds

^{*}Maximal laser diode forward current depends on the operating temperature.

^{**}Operating temperature is defined by the case temperature. It is recommended to ensure sufficient heat dissipation so that the module's maximum operating temperature is not exceeded.

LASER DIODE



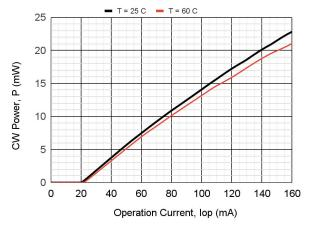
LDS-1078-FP-20

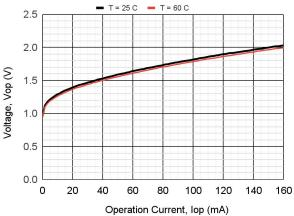
ELECTRICAL-OPTICAL CHARACTERISTICS (T = 25 °C)

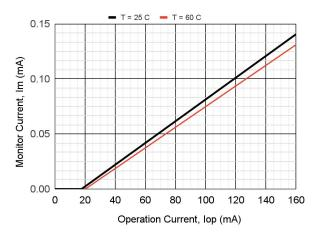
Parameter		MIN	TYP	MAX	Unit	Conditions
Optical power (CW)	Pcw	20			mW	CW, Iop = 140 mA, SM1
Mean wavelength	λ	1073	1078	1083	nm	CW, Iop = 140 mA
Spectral width	Δλ		1	3	nm	CW, Iop = 140 mA
Wavelength-temperature coefficient	dλ/dT		0.26		nm/°C	CW, Iop = 140 mA
Threshold current	Ith		20		mA	
Slope efficiency	Se		0.18		mW/mA	CW, SM1
Operating voltage	Vop		1.9	2.5	V	CW, Iop = 140 mA
Monitor current	lm	0.03	0.10	0.30	mA	CW, Iop = 140 mA, Vr = 5 V
Polarization extinction ratio	PER	17			dB	CW, SMP06

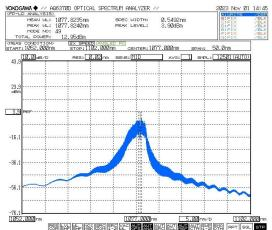


LDS-1078-FP-20











LDS-1078-FP-20

PACKAGE U9

BACK VIEW

Ø2.54

PINOUT #28




Download more information





BACK VIEW





PACKAGE B9

PINOUT #28



Download more information







LASER DIODE



LDS-1078-FP-20

Characteristics, data, materials and structures specified in this datasheet are subject to change without notice. Please refer to the latest specification before use of the products.

Safety and handling cautions

- 1. Avoid smashing and burning of the module. Avoid storing and using the module in conditions where water, organic solvents or aggressive acids or bases may contact the module or where there is a possibility of exposure to corrosive gases, explosive gases, dust, salinity or other harsh conditions. The module should be disposed as special industrial waste.
- 2. Exceeding absolute maximum ratings even for a short time can cause permanent damage of the module.
- 3. The module is sensitive to and can be broken by ESD (static electricity).

Conflict Minerals Policy Statement

LasersCom LLC achieves business objectives and customer needs with social responsibility. We do not support or contribute to the violence and human rights violations associated with the mining of conflict minerals coming from Conflict Regions according to US "Dodd-Frank Act". When possible, our suppliers' conflict mineral statements are reviewed. We do not directly purchase Conflict Minerals from any source and do not knowingly procure any parts and products containing Conflict Minerals from Conflict Regions.

RoHS Compliance Statement

Restriction of Hazardous Substances (RoHS) directive (Directive 2011/65/EC amended with Directive (EU) 2015/863) is the directive aimed at reducing the harmful environmental impact of waste electrical equipment by restricting the use of known dangerous substances. Based on information received from our supply sources, LasersCom LLC hereby states that the banned substances listed in the RoHS directive are not found in the parts and materials used above the threshold level listed other than exceptions approved by the European Commission.

REACH Compliance Statement

Registration, Evaluation, Authorisation and Restriction of Chemicals (REACH) is a European Union regulation 1907/2006/EC that addresses the production and use of chemical substances, and their potential impacts on human health and the environment. Based on information received from our supply sources, LasersCom LLC hereby states compliance of the parts and materials used in manufacturing to REACH regulation. LasersCom LLC does not manufacture or import any substances or preparations as defined under REACH.