

# PDI-20-P20-20G-W

### **OVERVIEW**

PDI-20-P20-20G-W is the InGaAs PIN photodiode coupled to an optical fiber and packaged into a hermetic case

## **MAIN FEATURES**

- · Maximum optical input power: 20 mW
- · Bandwidth: 20 GHz
- Typical responsivity: 0.55 A/W at 1550 nm
- Operating wavelength range: 1100-1650 nm
- · Package types: coaxial with or without bracket
- Low back reflection, return loss RL > 40 dB

## **APPLICATIONS**

- · Optical fiber communication systems
- · Microwave photonics

### ORDERING INFORMATION

	PDI-20-P20-20G-W-X-X-19-X-	<u>X-X</u>
Optical matching R40: back reflection -40 dB (SM1		
Case type U: compact coaxial B: compact coaxial with double-side	sided bracket	
<b>SM1</b> : SM, G.657.A1, Corning SMI	furcation tubing Ø0.9 mm, ultrasmall bending radius 2.5 mm  MF-28 Ultra, furcation tubing Ø0.9 mm or BSM1 Ø0.25mm  earCurve ZBL, furcation tubing Ø0.9 mm or BSM3 Ø0.25mm	
Connector type  FA: FC/APC (SM1,SM3, SMT)  SA: SC/APC (SM1)  N: no connector Other type: on request	FU: FC/UPC (SM1, SM3, SMT) SU: SC/UPC (SM1)	
Fiber length ————————————————————————————————————		

Version 23.1

Other length: on request



# PDI-20-P20-20G-W

# **ABSOLUTE MAXIMUM RATINGS**

Parameter	Value	Unit	Conditions	
Maximum optical input power	P <sub>max</sub>	20	mW	
Reverse voltage	$V_R$	10	V	
Forward current	I <sub>F</sub>	15	mA	
Operating temperature	T <sub>op</sub>	-40 ÷ +85	°C	
Storage temperature	T <sub>stg</sub>	-40 ÷ +85	°C	
Soldering temperature	T <sub>sold</sub>	260	°C	Max. 5 seconds

# ELECTRICAL-OPTICAL CHARACTERISTICS (T = 25 °C)

Pa	arameter		Min	Тур	Max	Unit	Conditions
Responsivity	R40	R	0.50	0.55		A/W	$\lambda = 1550 \text{ nm}, V_R = 5 \text{ V}$
Return loss	R40	RL	35	40		dB	
Operating wave	length	λ	1100		1650	nm	
Operating voltage	ge	$V_{op}$		5			
Dark current		I <sub>d</sub>		25	50	nA	V <sub>R</sub> = 5 V
Total capacitano	e	C <sub>t</sub>		0.11	0.15	pF	V <sub>R</sub> = 2.5 V, f = 1 MHz
Bandwidth		BW	20	22		GHz	Pi = -10 dBm, -3 dB electrical



# PDI-20-P20-20G-W

## PACKAGE U


#### **BACK VIEW**

2-ø0.25 0.43 1.35 0.84 0.94 0.94 0.6 0.6 0.6

PINOUT

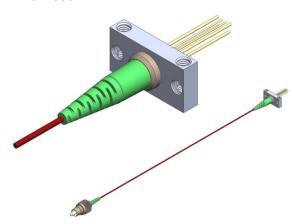
- #19
- 1. PD Anode
- 2. PD Cathode
- 3. PD Cathode
- 4. PD Anode
- 5. No conn
- 6. No conn

Download more information

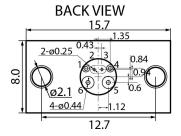








# PACKAGE B



- PINOUT #19
- 1. PD Anode
- 2. PD Cathode
- 3. PD Cathode
- 4. PD Anode
- 5. No conn
- 6. No conn

Download more information







## **PHOTODIODE**



# PDI-20-P20-20G-W

Characteristics, data, materials and structures specified in this datasheet are subject to change without notice. Please refer to the latest specification before use of the products.

#### Safety and handling cautions

- 1. Avoid smashing and burning of the module. Avoid storing and using the module in conditions where water, organic solvents or aggressive acids or bases may contact the module or where there is a possibility of exposure to corrosive gases, explosive gases, dust, salinity or other harsh conditions. The module should be disposed as special industrial waste.
- 2. Exceeding absolute maximal ratings even for a short time can cause permanent damage of the module.
- 3. The module is sensitive to and can be broken by ESD (static electricity).

#### **Conflict Minerals Policy Statement**

LasersCom LLC achieves business objectives and customer needs with social responsibility. We do not support or contribute to the violence and human rights violations associated with the mining of conflict minerals coming from Conflict Regions according to US "Dodd-Frank Act". When possible, our suppliers' conflict mineral statements are reviewed. We do not directly purchase Conflict Minerals from any source and do not knowingly procure any parts and products containing Conflict Minerals from Conflict Regions.

#### **RoHS Compliance Statement**

Restriction of Hazardous Substances (RoHS) directive (Directive 2011/65/EC amended with Directive (EU) 2015/863) is the directive aimed at reducing the harmful environmental impact of waste electrical equipment by restricting the use of known dangerous substances. Based on information received from our supply sources, LasersCom LLC hereby states that the banned substances listed in the RoHS directive are not found in the parts and materials used above the threshold level listed other than exceptions approved by the European Commission.

#### **REACH Compliance Statement**

Registration, Evaluation, Authorisation and Restriction of Chemicals (REACH) is a European Union regulation 1907/2006/EC that addresses the production and use of chemical substances, and their potential impacts on human health and the environment. Based on information received from our supply sources, LasersCom LLC hereby states compliance of the parts and materials used in manufacturing to REACH regulation. LasersCom LLC does not manufacture or import any substances or preparations as defined under REACH.